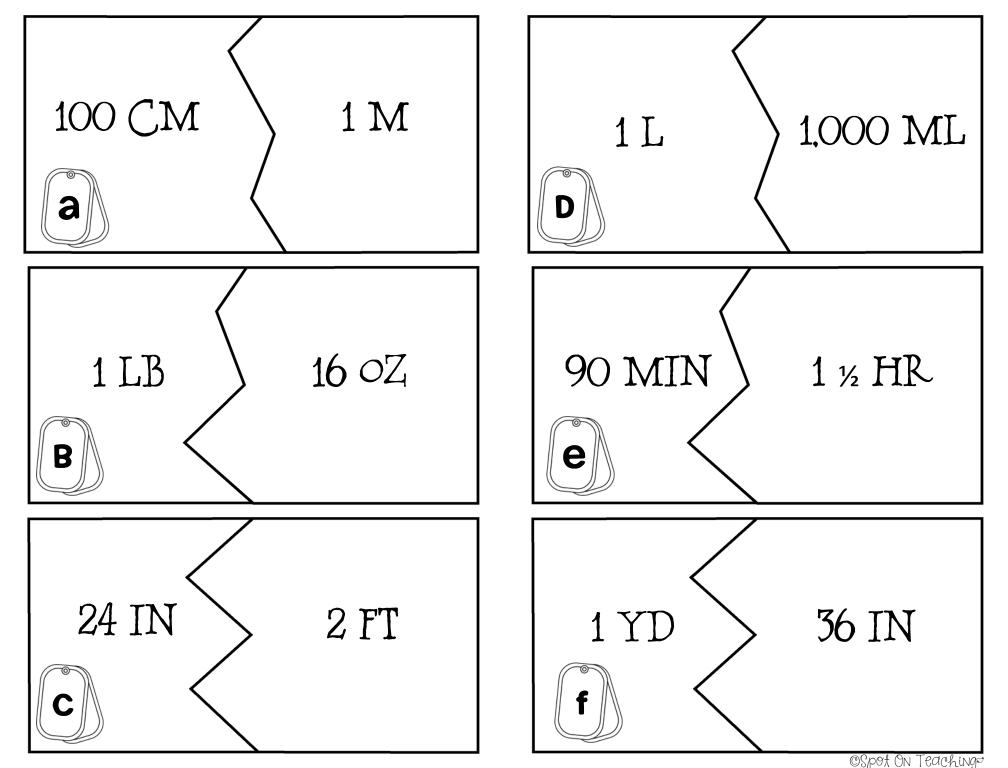
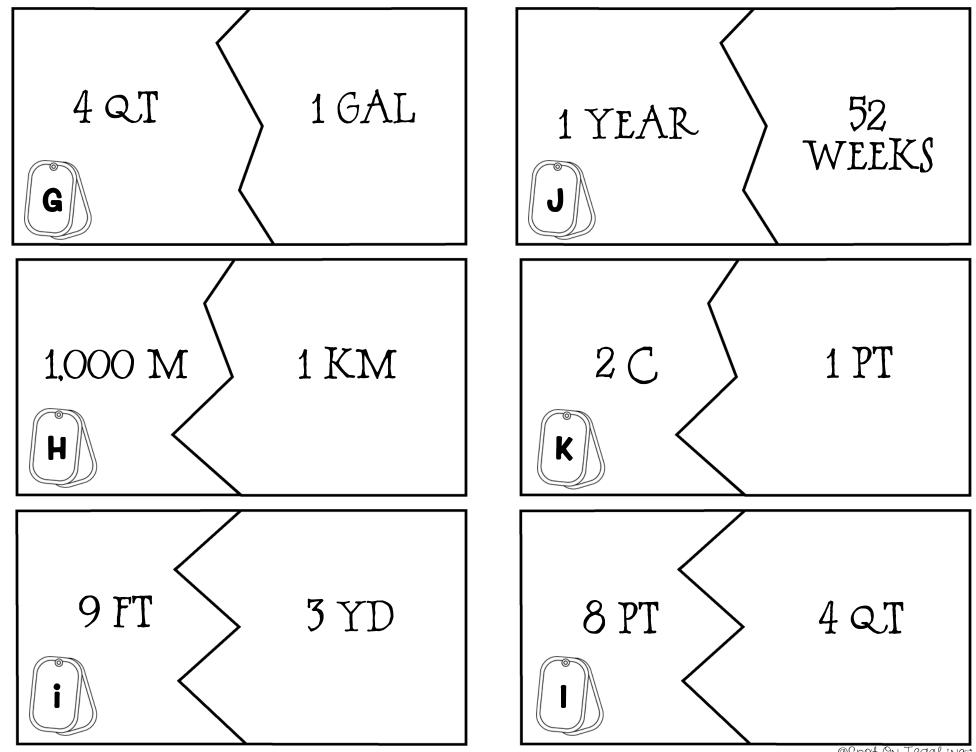


# MEASUREMENT MATCH-UP

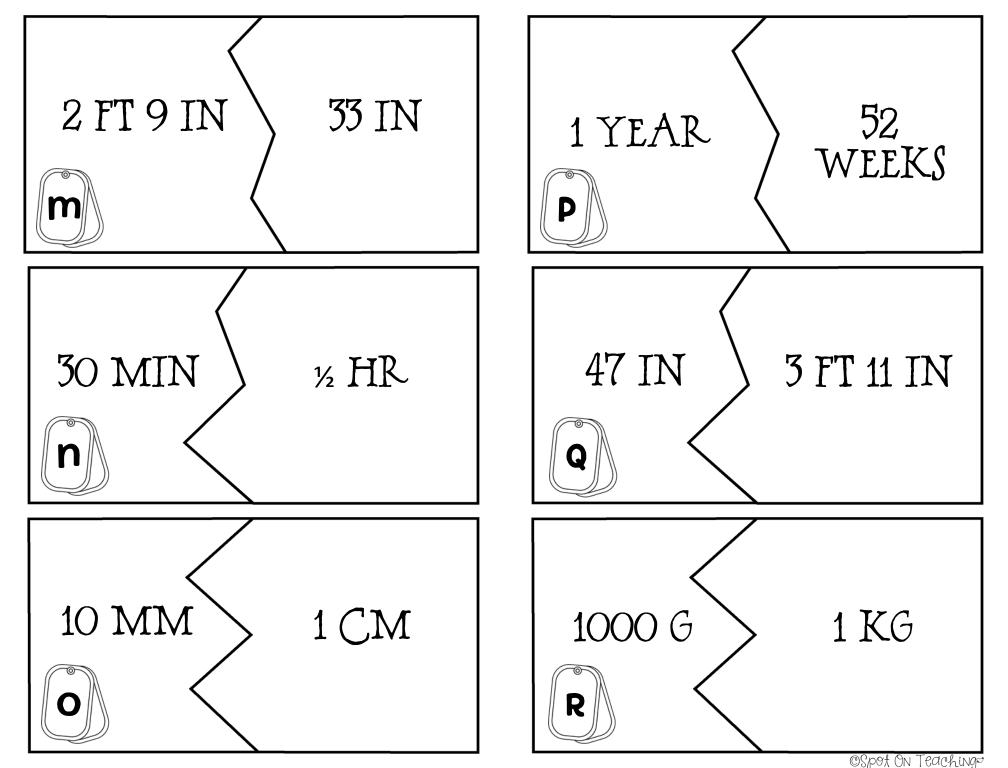
#### Teacher Notes:

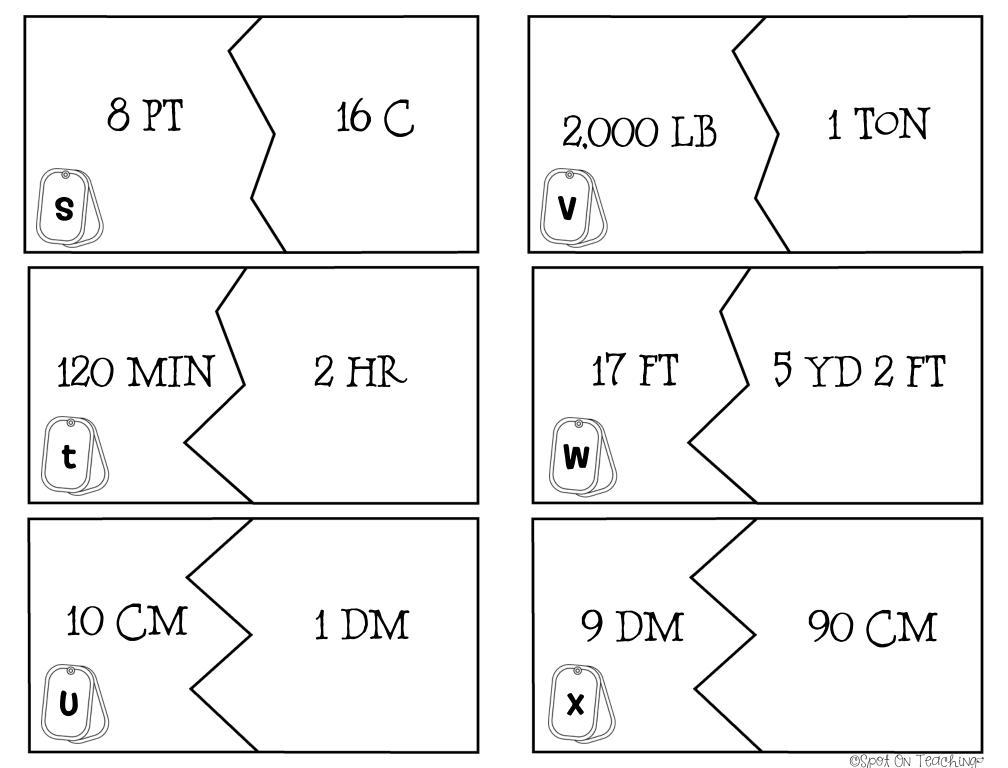
- I. Copy pages 2-5 on colored cardstock.
- 2. Laminate and then cut out the puzzle pieces.
- 3. Use a different color of cardstock for each set.
- 4. Glue the cover sheet on a brown envelope and place the puzzle pieces inside.
- 5. Encourage students to make a conversion table to help them solve the puzzles.





OSpot On Teaching





name \_\_\_\_\_

### measurement match up

а	n	
В	0	
С	P	
D	Q	
е	R	
f	S	
G	t	
Н	U	
i	V	
J	W	
K	X	
I		
m		

## answer key


		-	1		
а	100  cm = 1  m	n	<b>n</b> 30 min = ½ hr		
В	1 lb = 16 oz	0	10 mm = 1 cm		
С	24 in = 2 ft	P	1 yr = 52 wks		
D	1 l = 1,000 ml	Q	47 in = 3 ft 11 in		
е	90 min = 1 ½ hr	R	1000 g = 1 kg		
f	1 yd = 36 in	S	8 pt = 16 c		
G	4 qt = 1 gal	t	120 min = 2 hr		
Н	1,000 m = 1 km	U	10 cm = 1 dm		
i	9 ft = 3 yd	V	2,000 lb = 1 ton		
J	1 year = 52 wks	W	17  ft = 5  yd  2  ft		
K	2 c = 1 pt	X	9 dm = 90 cm		
ı	8 pt = 4 qt				
m	2 ft 9 in = 33 in	Ö			

## Thank You for your purchase!

Thank you for downloading this product. I sincerely hope you and your students enjoy it. Please follow my store Spot On Teaching by clicking on the green star to be notified of new products and freebies! Also, don't forget to leave feedback to earn TpT credits on your next purchase!

If you have any questions, please email me at Spotonteach@gmail.com

If you enjoyed this product, you might also be interested in:





Fonts and graphics provided by the following talented artists. Visit their store by clicking on their button.







©Spot ON Teaching all rights reserved. This product is intended for single-classroom use. Please purchase additional license if you like to share with your co-workers. Redistributing, editing, or posting this item (or any part thereof) on the Internet are all strictly prohibited without first gaining permission from the author.